


TOYOTA COMMERCIAL VEHICLE SALES

2 Pandan Crescent Singapore 128462

T 6631 1188



ToyotaSingapore






THE ALL-NEW HIACE COMMUTER



CONVENIENCE AND COMFORT

EFFECTIVE PERFORMANCE



CAPACITY **FOR 13 PASSENGERS** FERRY MORE WITH EASE

With capacity for a total of 13 passenger seats and one driver, you'll have no trouble transporting more people in every trip.





SMOOTHER, **QUIETER RIDES** FOR EASIER ENTRY WITH THE NEW **6-SPEED AUTO**

Thanks to the new and improved transmission, acceleration is now more consistent, meaning smoother trips than before for all.





1GD-FTV ENGINE^{*} (2.8L **ONLY**) **POWER THAT YOU NEED**

New and improved from KD to 1GD, this powerful 148bhp engine will allow you to deliver on all your logistics needs easily and effectively with its higher output and torque.

*For diesel model only.

DIESEL PARTICULATE FILTER (DPF) SYSTEM FOR CLEANER, BETTER DRIVES

Remove accumulated Particulate Matter (PM) trapped in the filter with the DPF switch:

- 1. When DPF indicator lights up, park the vehicle in a safe place as soon as possible, and leave the engine idling.
- 2. Put the transmission in neutral and engage the parking brake.
- 3. Press the DPF switch (as shown) to start the cleaning process. It will take approximately 15-40 minutes.
- 4. Once the cleaning is complete, the DPF indicator light will automatically switch off.

GREATER FUEL EFFICIENCY SAVINGS ON THE GO

With the new engine, you get higher torque and can carry more each trip, saving time and money!

INTUITIVE INTERIOR

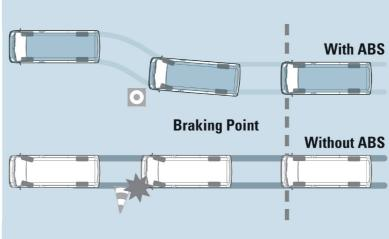




CUP **HOLDERS ENJOY SPILL-FREE JOURNEYS**

Drive without the worry of making a mess, simply place your drink in the convenient cup holders.







DOOR TRIM POCKETS YOUR ESSENTIALS NEAR YOU

Keep bottles of water, documents, and more near you thanks to the additional, convenient storage space.





DUAL SRS AIRBAGS CUSHIONING PROTECTION

In the event of a collision, the dual SRS airbags will deploy and ensure both the driver and front passenger are cushioned from the impact.

ANTI-LOCK BRAKING SYSTEM (ABS) **IMPROVED BRAKING CONTROL**

The Anti-lock Braking System helps prevent skidding on slippery surfaces or when braking hard.



REVERSE SENSORS SAFER AND EASIER PARKING

With the help of well-located sensors at the rear of the vehicle, you can manoeuvre and park with greater confidence.

SPECIFICATIONS

MODEL		2.8L DIESEL COMMUTER AUTO
	DIMENSI	ON & WEIGHT
Overall Length / Width / Height	mm	5380 / 1880 / 2285
Wheelbase	mm	3110
Tread (Front / Rear)	mm	Fr 1655 / Rr 1650
Min. Turning Radius	m	6.9
Ground Clearance	mm	185
Gross Vehicle Weight	kg	3300
Kerb Weight	kg	2220
Payload	kg	1080
Seating Capacity (Incl. Driver)		14
	ENGINE &	TRANSMISSION
Engine Model Code		1GD-FTV
Displacement	сс	2755
Engine Type		2.8L Turbo Diesel, 4-Cylinder in-line, Fuel Injection With Common-Rai
Bore x Stroke	mm	92 x 103.6
Compression Ratio		15.6:1
Max Output	kW/ rpm	111 / 3600
Max Torque	Nm / rpm	300 / 1000-3400
Transmission		6-Speed Auto
Final Gear Ratio		4.100
Exhaust Emission Control		WLTP
Fuel Consumption	km/L	11.5
Fuel Tank Capacity	L	70
	CI	HASSIS
Suspension		Fr: Double Wishbone / Rr: Leaf Spring, Rigid
Tyre		195 80R15LT
Brakes	Front	Ventilated Disc Brake
	Rear	Leading-Trailing Drum Brake
	EX	TERIOR
No of Doors		4
Headlamps		Halogen
Keyless Entry		With
Power Window		D + P (D Auto Up/Down with Jam Protection)
Rear Window Wiper		Intermittent
Outside Rear View Mirror		Large, Electrical Retractable
High-Mount Stop Lamp		LED
Mud Guards		With (Fr + Rr)
Sliding Door		Auto & Easy Closer Side Sliding Door

MODEL		2.8L DIESEL COMMUTER AUTO
	INT	ERIOR
Steering Wheel		Urethane With Steering Switches
Gear Shift		Dash-Mount Gear Shift
Audio System		4 Speakers
Cabin Work Space / Storage		Centre Console + Cupholders + Side Pockets
Airconditioner		With + Front Heater
Assist Grips		With
Inside Rear View Mirror		With
Seat Material		Front: Vinyl Leather, Passenger Seats: Fabric
	SAFETY	FEATURES
Anti-lock Braking System (ABS)		With + Vehicle Stability Control (VSC) + Brake Assist (BA)
Hill-start Assist Control (HAC)		With
Traction Control (TRC)		With
Emergency Brake Signal		With
SRS Airbags		2
Seat Belts	Front	All Seats
	Rear	All Seats

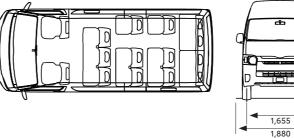
Addition of extra features may change figures in this chart. Toyota Motor Corporation and Borneo Motors (Singapore) Pte Ltd reserve the right to alter any details of specifications and equipment without notice.

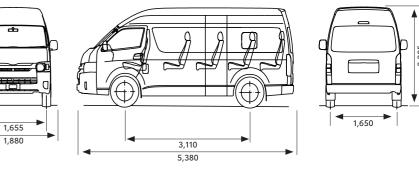
Note:

Vehicles pictured and specifications detailed in this catalogue may vary from models and equipment available in your area.

Actual interior features and colours may differ from pictures shown. Vehicle body colour might differ slightly from the printed photos in this catalogue.

Hiace High Roof Commuter





COLOUR VARIATIONS



White (058)





Silver Mica Metallic (1E7)